# UNITED STATES SECURITIES AND EXCHANGE COMMISSION

WASHINGTON, DC 20549
FORM 8-K

# CURRENT REPORT PURSUANT TO SECTION 13 OR 15(d) OF THE SECURITIES EXCHANGE ACT OF 1934

Date of Report (Date of earliest event reported): September 5, 2017



# TerraForm Power, Inc.

(Exact name of registrant as specified in its charter)

Delaware 001-36542 46-4780940

(State or other jurisdiction of incorporation or organization)

(Commission File Number)

(I. R. S. Employer Identification No.)

7550 Wisconsin Avenue, 9th Floor, Bethesda, Maryland 20814

(Address of principal executive offices, including zip code)

(240) 762-7700

(Registrant's telephone number, including area code)

N/A

(Former name or former address, if changed since last report)

Check the appropriate box below if the Form 8-K filing is intended to simultaneously satisfy the filing obligation of the registrant under any of the following provisions (see General Instruction A.2 below):

- o Written communications pursuant to Rule 425 under the Securities Act (17 CFR 230.425)
- Soliciting material pursuant to Rule 14a-12 under the Exchange Act (17 CFR 240.14a-12)
- o Pre-commencement communications pursuant to Rule 14d-2(b) under the Exchange Act (17 CFR 240.14d-2(b))
- Pre-commencement communications pursuant to Rule 13e-4(c) under the Exchange Act (17 CFR 240.13e-4(c))

Indicate by check mark whether the registrant is an emerging growth company as defined in Rule 405 of the Securities Act of 1933 (§230.405 of this chapter) or Rule 12b-2 of the Securities Exchange Act of 1934 (§240.12b-2 of this chapter).

Emerging growth company o

If an emerging growth company, indicate by check mark if the registrant has elected not to use the extended transition period for complying with any new or revised financial accounting standards provided pursuant to Section 13(a) of the Exchange Act. o

#### Item 2.02 Results of Operations and Financial Condition.

On September 5, 2017, TerraForm Power, Inc. ("TerraForm Power") posted presentation materials to the Investors section of its website at http://www.terraformpower.com, which were made available in connection with a previously announced September 5, 2017 investor conference call. A copy of the presentation is furnished herewith as Exhibit 99.1.

In the attached presentation materials, TerraForm Power discloses items not prepared in accordance with accounting principles generally accepted in the United States ("GAAP"), or non-GAAP financial measures (as defined in Regulation G promulgated by the U.S. Securities and Exchange Commission). A reconciliation of these non-GAAP financial measures to the most directly comparable GAAP financial measures is contained in the attached presentation materials.

The information in this Current Report on Form 8-K (including the exhibit attached hereto) shall not be deemed "filed" for the purposes of Section 18 of the Securities Exchange Act of 1934, as amended (the "Exchange Act"), or otherwise subject to the liabilities of that Section. The information in this Current Report on Form 8-K (including the exhibit attached hereto) shall not be incorporated by reference into any filing or other document under the Securities Act of 1933, as amended, or the Exchange Act, except as shall be expressly set forth by specific reference in such filing or document.

Cautionary Note Regarding Forward-Looking Statements. Except for historical information contained in this Form 8-K and the presentation materials attached as an exhibit hereto, this Form 8-K and the presentation materials contain forward-looking statements which involve certain risks and uncertainties that could cause actual results to differ materially from those expressed or implied by these statements. Please refer to the cautionary note in the presentation materials regarding these forward-looking statements.

#### Item 9.01 Financial Statement and Exhibits.

(d) Exhibits

### Exhibit

No. <u>Description</u>

99.1 Presentation materials, dated September 5, 2017, titled "Investor Call on 1Q 2017 Results"

## **SIGNATURES**

Pursuant to the requirements of the Securities Exchange Act of 1934, as amended, the registrant has duly caused this report to be signed on its behalf by the undersigned hereunto duly authorized.

## TERRAFORM POWER, INC.

Date: September 5, 2017 By: /s/ Rebecca Cranna

Name: Rebecca Cranna

Title: Executive Vice President and Chief Financial Officer

## **Exhibit Index**

**Exhibit** 

No. Description

**99.1** Presentation materials, dated September 5, 2017, titled "Investor Call on 1Q 2017 Results"



# Investor Call on 1Q 2017 Results

September 5, 2017



# Forward-Looking Statements

This communication contains forward-looking statements within the meaning of Section 27A of the Securities Act of 1933 and Section 21E of the Securities Exchange Act of 1934. Forward-looking statements can be identified by the fact that they do not relate strictly to historical or current facts. These statements involve estimates, expectations, projections, goals, assumptions, known and unknown risks, and uncertainties and typically include words or variations of words such as "expect," "anticipate," "believe," "intend," "plan," "seek," "estimate," "project," "goal," "guidance," "outlook," "objective, "forecast," "larget," "potential," "continue," "would," "will," "should," "could," or "may" or other comparable terms and phrases. All statements that address operating performance, events, or developments that TerraForm Power expects or anticipates will occur in the future are forward-looking statements. They may include estimates of expected adjusted EBITDA, cash available for distribution (CAFD), earnings, revenues, adjusted revenues, capital expenditures, liquidity, capital structure, future growth, and other financial performance items (including future dividends per share), descriptions of management's plans or objectives for future operations, products, or services, or descriptions of assumptions underlying any of the above. Forward-looking statements provide TerraForm Power's current expectations or predictions of future conditions, events, or results and speak only as of the date they are made. Although TerraForm Power believes its expectations and assumptions will prove to have been correct and actual results may vary materially.

By their nature, forward-looking statements are subject to risks and uncertainties that could cause actual results to differ materially from those suggested by the forward-looking statements. Factors that might cause such differences include, but are not limited to, risks related the previously announced sponsorship transaction with Brookfield Asset Management Inc. and its affiliates (the "Sponsorship Transaction"), including the expected timing and likelihood of completion of the Sponsorship Transaction, the timing, receipt wantagement in a sponsorship Transaction for the dependence of the Sponsorship Transaction that and terms and conditions of any required governmental approvals of the Sponsorship Transaction that could cause the parties to abandon the transaction; the circumstances that could give rise to the termination of the merger agreement relating to the Sponsorship Transaction; the risk of failure of the holders of a majority of the outstanding Shares to adopt the merger agreement and other agreements contemplated by the Sponsorship Transaction and to obtain the requisite stockholder approvals; the risk that the parties may not be able to satisfy the conditions to the Sponsorship Transaction in a timely manner or at all; risks related to disruption of management time from ongoing business operations due to the Sponsorship Transaction; the risk that any announcements relating to the Sponsorship Transaction or the failure or termination of the Sponsorship Transaction could have adverse effects on the market price of the Company's common stock; the risk that the Sponsorship Transaction and its announcement could have an adverse effect on the Company's ability to retain and hire key personnel and maintain relationships with its suppliers and customers and on its operating results and businesses generally, risk related to the SunEdison Bankruptcy, including our transition away from reliance on SunEdison for management, corporate and accounting services, employees, critical systems and information technology infrastructure, and the operation, maintenance and asset management of our renewable energy facilities; risks related to events of default and potential events of default arising under our revolving credit facility, the indentures governing our senior notes, and/or project-level financing; risks related to failure to satisfy the requirements of Nasdaq, which could result in the delisting of our common stock; risks related to our exploration and potential execution of strategic alternatives; pending and future litigation; our ability to integrate the projects we acquire from third parties or otherwise realize the anticipated benefits from such acquisitions; the willingness and ability of counterparties to fulfill their obligations under offtake agreements; price fluctuations, termination provisions and buyout provisions in offtake agreements; our ability to successfully identify, evaluate, and consummate acquisitions; government regulation, including compliance with regulatory and permit requirements and changes in market rules, rates, tariffs, environmental laws and policies affecting renewable energy; operating and financial restrictions under agreements governing indebtedness; the condition of the debt and equity capital markets and our ability to borrow additional funds and access capital markets, as well as our substantial indebtedness and the possibility that we may incur additional indebtedness going forward; our ability to compete against traditional and renewable energy companies; potential conflicts of interests or distraction due to the fact that several of our directors and most of our executive officers are also directors and executive officers of TerraForm Global, Inc.; and hazards customary to the power production industry and power generation operations, such as unusual weather conditions and outages. Furthermore, any dividends that we may pay in the future will be subject to available capital, market conditions, and compliance with associated laws and regulations. Many of these factors are beyond

TerraForm Power disclaims any obligation to publicly update or revise any forward-looking statement to reflect changes in underlying assumptions, factors, or expectations, new information, data, or methods, future events, or other changes, except as required by law. The foregoing list of factors that might cause results to differ materially from those contemplated in the forward-looking statements should be considered in connection with information regarding risks and uncertainties which are described in TerraForm Power's Form 10-K for the fiscal year ended December 31, 2016, as well as additional factors it may describe from time to time in other fillings with the Securities and Exchange Commission. You should understand that it is not possible to predict or identify all such factors and, consequently, you should not consider any such list to be a complete set of all potential risks or uncertainties.



# Importance of our Risk Factors and Additional Information Exhibit 99.1

This presentation provides certain financial and operating metrics of TerraForm Power, Inc. ("TerraForm Power" or the "Company") as of or for the quarters ended March 31, 2016 and March 31, 2017 and estimates for certain financial and operating metrics and measures of TerraForm Power for 2017.

Please review these results together with the risk factors detailed in our annual report on Form 10-K for the fiscal year ended December 31, 2016 filed with the SEC on July 21, 2017.

The June 30, 2017 and full year 2017 financial information, estimates and operating metrics and measures included in this presentation are preliminary and unaudited and, with respect to full year information, are forward looking and include estimates and forecasts for the remainder of the year which are inherently uncertain. This financial information may change materially as a result of the completion of the audit for fiscal year 2017 and our performance for the balance of 2017. Our estimates are based on various assumptions and are subject to various risks which could cause actual results to differ materially. The information presented on the following slides does not represent a complete picture of the financial position, results of operation or cash flows of TerraForm Power, is not a replacement for full financial statements prepared in accordance with U.S. GAAP and should not be viewed as indicative of future results, which may differ materially. You should also refer to our Form 10-K for the fiscal year 2016 and the other filings we have made with the SEC.

#### ADDITIONAL INFORMATION AND WHERE TO FIND IT

This presentation may be deemed to be solicitation material in respect of the proposed Transactions. In connection with the proposed Transactions, Brookfield and the Company intend to file relevant materials with the SEC, including the Company's proxy statement on Schedule 14A. STOCKHOLDERS OF THE COMPANY ARE URGED TO READ ALL RELEVANT DOCUMENTS FILED WITH THE SEC, INCLUDING THE COMPANY'S PROXY STATEMENT, BECAUSE THEY WILL CONTAIN IMPORTANT INFORMATION ABOUT THE PROPOSED TRANSACTIONS. Investors and security holders will be able to obtain the documents free of charge at the SEC's website, http://www.sec.gov. The Company's stockholders will also be able to obtain, without charge, a copy of the proxy statement and other relevant documents (when available) by directing a request by mail or telephone to TerraForm Power, Inc., 7550 Wisconsin Avenue, 9th Floor, Bethesda, Maryland 20814: (240) 762-7700, or from the Company's website, https://www.terraformpower.com/.



- Fleet performance in 1Q 2017 impacted by lower than expected solar fleet availability, and lower than average solar resource
- Continued progress on implementing stand-alone operating capability
- Held our annual shareholder meeting on August 10
- Filed our Form 10-Q for 1Q 2017 on August 29
- Working to finalize and file our 10-Q for 2Q 2017
- We are on track to satisfy the conditions to closing the Brookfield transaction, and expect to close the transaction in early 4Q
  - FERC approval received on August 22
  - Remaining conditions include: approval by the NY PSC, approvals in Chile and Canada, and shareholder approval



4

1Q 2017 Results Exhibit 99.1

Metrics	1Q 2017	1Q 2016	YoY change (%)
Revenue, net (\$M)	\$151	\$154	(2%)
Net Income / (Loss) (\$M)	(\$56)	(\$34)	n/a

Non-GAAP Metrics	1Q 2017	1Q 2016	YoY change (%)
MW (net) in operation <sup>1</sup>	2,981	2,977	0%
Capacity Factor	30.6%	30.9%	(30) bps
MWh (000s)	2,032	2,072	(2%)
Adj. Revenue <sup>2</sup> / MWh	\$76	\$78	(2%)
Adj. Revenue (\$M) <sup>2</sup>	\$155	\$162	(4%)
Adj. EBITDA (\$M) <sup>3</sup>	\$109	\$120	(10%)
Adj. EBITDA margin	69.9%	74.5%	(460) bps
CAFD (\$M) <sup>3</sup>	\$34	\$61	(45%)

## Commentary

- Revenue decreased year-over-year mainly due to lower availability for our solar fleet, lower than average solar resource, and weak market conditions and basis differential in Texas that impacted our wind plants
- Net loss widened by \$23M YoY
  - Primarily due to (\$16M) impact of higher G&A expenses (operating and nonoperating)
- CAFD declined \$28M vs. 1Q 2016
  - (\$12M) impact of lower EBITDA primarily due to the decrease in revenue detailed above, and \$7M increase in operating G&A
  - Impact of (\$8M) from the discontinuation of interest support from SunEdison
  - (\$9M) change in CAFD as 1Q 2016 benefitted from a maintenance reserve release

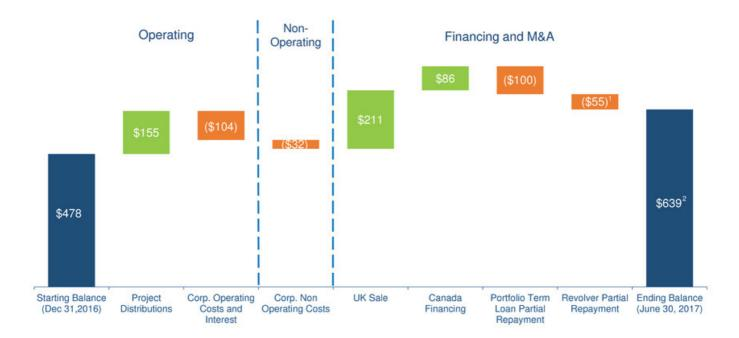


MW (net) in operation at end of period Revenue adjusted for PPA amortization, changes in fair value of commodity hedges and ITC revenue amortization Excludes non-operating cash costs incurred (costs that are not representative of our core operations)

# **Appendix**



### \$M, unless otherwise noted



- At the end of 2Q we had significant HoldCo cash of \$639M, which we expect to use to:
  - Repay corporate debt (including a \$150M repayment of our revolver made in July)
  - Pay the special dividend and costs associated with the Brookfield transaction

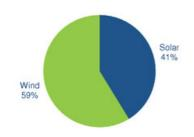


June 30, 2017 drawn revolver balance was \$497M and outstanding LCs were \$61M, resulting in available revolver of \$12M June 30, 2017 preliminary actual balance per bank statements and may differ from final US GAAP balances. This reflects cash and cash equivalents.

# High-Quality Contracted Renewable Generation Portfolio Exhibit 99.1

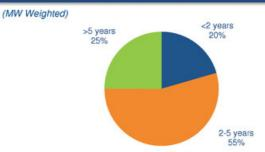
Portfolio as of June 30, 2017





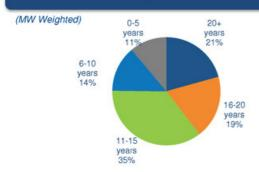
**Exclusively renewable assets** 

## With Estimated Average 26 Year Remaining Useful Life ...



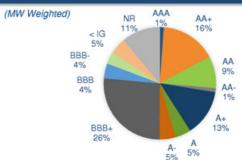
Average asset age of 4 years

## Under Long-Term Contracts ...



Average remaining PPA life of 14 years

## With High Credit-Quality Counterparties



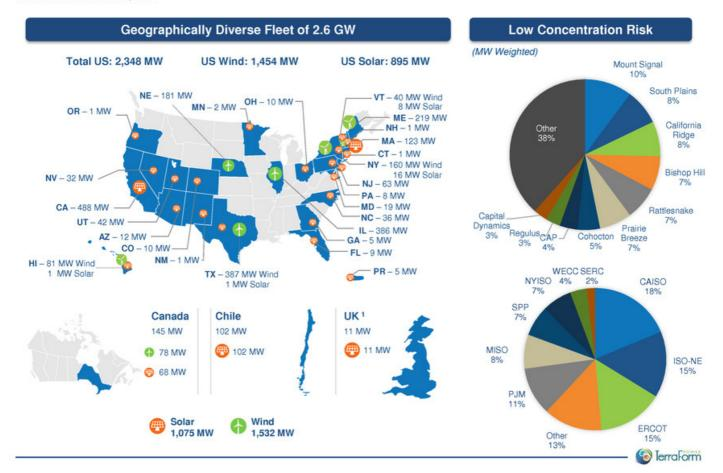
High quality average credit rating of A; 84% rated investment grade lerraform

1. 11% not rated; 5% rated non-investment grade

8

# **Diverse Asset Portfolio in Attractive and Stable Markets**

Portfolio as of June 30, 2017



#### Exhibit 99.1

# Definitions: Adjusted Revenue, Adjusted EBITDA and Cash Available For Distribution (CAFD)

#### Reconciliation of Operating Revenues, Net to Adjusted Revenue

We define adjusted revenue as operating revenues, net, adjusted for non-cash items including unrealized gain/loss on derivatives, amortization of favorable and unfavorable rate revenue contracts, net and other non-cash revenue items. This measurement is not recognized in accordance with GAAP and should not be viewed as an alternative to GAAP measures of performance, including revenue. Please see the next to last slide of this presentation for additional disclosures on the usefulness of Adjusted Revenue as a supplementary non-GAAP measure and on its limitations.

#### Reconciliation of Net Income (Loss) to Adjusted EBITDA

We define adjusted EBITDA as net income (loss) plus depreciation, accretion and amortization, non-cash affiliate general and administrative costs, acquisition related expenses, interest expense, gains (losses) on interest rate swaps, foreign currency gains (losses), income tax (benefit) expense and stock compensation expense, and certain other non-cash charges, unusual or non-recurring items and other items that we believe are not representative of our core business or future operating performance. This measurement is not recognized in accordance with GAAP and should not be viewed as an alternative to GAAP measures of performance, including net income (loss). Please see the next to last slide of this presentation for additional disclosures on the usefulness of Adjusted EBITDA as a supplementary non-GAAP measure and on its limitations,

Note: As of December 31, 2015, TerraForm Power changed its policy regarding restricted cash to characterize the following as restricted cash: (i) cash on deposit in collateral accounts, debt service reserve accounts, maintenance and other reserve accounts, and (ii) cash on deposit in operating accounts but subject to distribution restrictions due to debt defaults, or other causes. Previously, cash available for operating purposes, but subject to compliance procedures and lender approvals prior to distribution from project level accounts, was also considered restricted. This cash is now considered unrestricted but is designated as unavailable for immediate corporate purposes. The impact of the new accounting policy on full year reported or forecasted CAFD is immaterial.

### Reconciliation of Adjusted EBITDA to CAFD

Effective December 31, 2015, we define "cash available for distribution" or "CAFD" as adjusted EBITDA of Terra LLC as adjusted for certain cash flow items that we associate with our operations. Cash available for distribution represents adjusted EBITDA (i) minus deposits into (or plus withdrawals from) restricted cash accounts required by project financing arrangements to the extent they decrease (or increase) cash provided by operating activities, (ii) minus cash distributions paid to non-controlling interests in our renewable energy facilities, if any, (iii) minus scheduled project-level and other debt service payments and repayments in accordance with the related borrowing arrangements, to the extent they are paid from operating cash flows during a period, (iv) minus non-expansionary capital expenditures, if any, to the extent they are paid from operating cash flows during a period, (v) plus or minus operating items as necessary to present the cash flows we deem representative of our core business operations, with the approval of the audit committee. CAFD Is not a measure of liquidity or profitability, is not recognized in accordance with GAAP and should not be viewed as an alterative to net income (loss), operating income, net cash provided by operating activities or any other measure determined in accordance with U.S. GAAP. Please see the next to last slide of this presentation for additional disclosures on the usefulness of CAFD as a supplementary non-GAAP measure and on its limitations.



# Reg G: Reconciliation of Net Operating Revenue to Adjusted Revenue, Net Income / (Loss) to Adjusted EBITDA and Adjusted EBITDA to CAFD

\$M, unless otherwise noted

therwise noted	Three Months Ended March 31,	
Reconciliation of Operating Revenues, Net to Adjusted Revenue	2017	2016
Operating revenues, net	\$151	\$154
Unrealized gain on commodity contract derivatives, net (a)	(2)	(0)
Amortization of favorable and unfavorable rate revenue contracts, net (b)	10	11
Other non-cash items (c)	(3)	(2)
Adjusted revenue	\$155	\$162
Reconciliation of Net Income (Loss) to Adjusted EBITDA		
Net loss	(\$56)	(\$34)
Interest expense, net	68	69
Income tax provision	(1)	0
Depreciation, accretion and amortization expense (d)	71	70
Non-operating general and administrative expenses (e)	25	16
Stock-based compensation expense (f)	3	1
Acquisition and related costs, including affiliate (g)	_	3
Unrealized gain on commodity contract derivatives, net (h)	(2)	(0)
Loss (gain) on foreign currency exchange, net (i)	1	(3)
Loss on investments and receivables with affiliate (j)	_	1
Other non-cash items (k)	(3)	(2)
Other non-operating expenses (I)	4	1
Adjusted EBITDA	\$109	\$120
Reconciliation of Adjusted EBITDA to CAFD		
Adjusted EBITDA	\$109	\$120
Interest payments (m)	(55)	(58)
Principal payments (n)	(12)	(8)
Cash distributions to non-controlling interests, net (o) (r)	(10)	(8)
Non-expansionary capital expenditures	(3)	(3)
(Deposits into)/withdrawals from restricted cash accounts	(6)	(8)
Other:		
Contributions received pursuant to agreements with SunEdison (p)	_	8
Other items (q) (r)	11	18
Estimated cash available for distribution	\$34	\$61

## Footnotes to Reg. G

- Represents unrealized (gain) or loss in commodity contracts.
- b) Represents net amortization of favorable and unfavorable rate revenue contracts included within operating revenues, net.
- c) Primarily represents recognized deferred revenue related to the upfront sale of investment tax credits to non-controlling interest members.
- d) Includes reductions within operating revenues, due to net amortization of favorable and unfavorable rate revenue contracts, of \$9.8 million and \$10.5 million for the three months ended March 31, 2017 and 2016, respectively.
- e) Pursuant to the management services agreement, SunEdison agreed to provide or arrange for other service providers to provide management and administrative services to us. In the three months ended March 31, 2016 we accrued \$2.7 million of routine G&A services provided or arranged by SunEdison under the Management Services Agreement that were not reimbursed by TerraForm Power and were treated as an addback in the reconciliation of net income (loss) to Adjusted EBITDA. In addition, non-operating items and other items incurred directly by TerraForm Power that we do not consider indicative of our core business operations are treated as an addback in the reconciliation of net income (loss) to Adjusted EBITDA. In the three months ended March 31, 2017 and 2016, respectively, these items include extraordinary costs and expenses of \$25.4 million and \$13.3 million related primarily to restructuring, legal, advisory and contractor fees associated with the bankruptcy of SunEdison and certain of its affiliates (the "SunEdison bankruptcy") and investment banking, legal, third party diligence and advisory fees associated with the Brookfield transaction, dispositions and financings. The Company's normal general and administrative expenses, paid by Terraform Power, were not added back in the reconciliation of net income (loss) to Adjusted EBITDA, and for the three months ended March 31, 2017 and 2016 these amounts totaled \$9.0 million and \$2.3 million, respectively.
- Represents stock-based compensation expense recorded within general and administrative expenses and within general and administrative expenses affiliate.
- g) Represents transaction related costs, including affiliate acquisition costs, associated with acquisitions.
- h) Represents unrealized (gain) or loss in commodity contracts.
- Represents net losses and (gains) on foreign currency exchange, primarily due to unrealized gains/losses on the re-measurement of intercompany loans which were primarily denominated in British pounds during the three months ended March 31, 2017.
- j) As a result of the SunEdison bankruptcy, we recognized a \$0.8 million bad debt reserve for outstanding receivables from debtors in the SunEdison bankruptcy during the three months ended March 31, 2016.
- k) Primarily represents deferred revenue recognized for the upfront sale of investment tax credits to non-controlling interest members.
- Represents certain other non-cash items, or items that we believe are not representative of our core business or future operating performance. In the three months ended March 31, 2017, includes \$1.4 million related to non-cash loss on disposals of property and equipment resulting from planned replacement of major components at certain of our wind power plants and \$1.9 million of costs associated with the bankruptcy of SunEdison recorded in operations and maintenance.
- m) Represents project-level and other interest payments attributed to normal operations. The reconciliation from Interest expense, net as shown on the Consolidated Statement of Operations to Interest payments applicable to CAFD for the three months ended March 31, 2016 and 2017 is as follows:

\$ in millions	March 31, 2017	March 31, 2016
Interest expense, net	(\$68.3)	(\$69.0)
Amortization of deferred financing costs and debt discounts	4.6	8.8
Changes in accrued interest	2.3	(0.5)
Special interest on corporate bonds related to August 2016 waiver agreements	7.1	
Midco Portfolio Term Loan extension fee recorded to unamortized discount, net	(2.4)	
Other, net	1.4	2.8
Interest payments	(\$55.2)	(\$57.9)



n) Represents project-level and other principal debt payments to the extent paid from operating cash. The reconciliation from Principal payments on non-recourse long-term debt as shown on the Consolidated Statement of Cash Flows to Principal payments applicable to CAFD for the three months ended March 31, 2016 and 2017 is as follows:

\$ in millions	March 31, 2017	March 31, 2016
Principal payments on non-recourse long-term debt	(\$11.9)	(\$29.7)
Blackhawk repayment of construction loan by SunEdison	-	21.4
Other, net	(*)	0.3
Principal payments	(\$11.9)	(\$8.0)

o) Represents cash distributions paid to non-controlling interests in our renewable energy facilities. The reconciliation from Distributions to non-controlling interests as shown on the Consolidated Statement of Cash Flows to Cash distributions to non-controlling interests, net for the three months ended March 31, 2016 and 2017 is as follows:

\$ in millions	March 31, 2017	March 31, 2016
Distributions to non-controlling interests	(\$9.7)	(\$6.2)
Other, net	-	(1.8)
Cash distributions to non-controlling interests, net	(\$9.7)	(\$8.0)

- p) We received an equity contribution from SunEdison of \$8.0 million pursuant to the Amended Interest Payment Agreement during the three months ended March 31, 2016. During the three months ended March 31, 2017, we received \$7.0 million from SunEdison in satisfaction of outstanding claims made under EPC contracts. This contribution is considered non-operating and has therefore been excluded from CAFD.
- q) Represents other cash flows as determined by management to be representative of normal operations for the three months ended March 31, 2016 and 2017 as follows:

\$ in millions	March 31, 2017	March 31, 2016
Major maintenance reserve releases / (additions)	**	\$9.0
Rattlesnake ERCOT collateral release / (posting)		4.5
Rattlesnake & Prairie Breeze I tax equity "pay as you go" amounts	6.9	4.6
nterconnection upgrade reimbursements	4.0	
Other	**	0.3
Total Other items	\$10.9	\$18.4

r) Tax equity "pay as you go" amounts received from non-controlling interests reclassified from Cash distributions to non-controlling interests, net to Other items for the three months ending March 31, 2016 to conform with current reporting methodology.



## Footnotes to Reg. G.

Adjusted Revenue, Adjusted EBITDA and CAFD are supplemental non-GAAP measures and their limitations are discussed below. Because of the limitations described below, we encourage you to review, and evaluate the basis for, each of the adjustments made to arrive at Adjusted Revenue, Adjusted EBITDA and CAFD.

#### Adjusted Revenue

We define adjusted revenue as operating revenues, net, adjusted for non-cash items including unrealized gain/loss on derivatives, amortization of favorable and unfavorable rate revenue contracts, net and other non-cash revenue items. We disclose Adjusted Revenue as a supplemental non-GAAP measure because we believe it is useful to investors and other stakeholders in evaluating the performance of our renewable energy assets and comparing that performance across periods in each case without regard to non-cash revenue items. Adjusted Revenue has certain limitations in that it does not reflect the impact of these non-cash items of revenue on our performance. This measurement is not recognized in accordance with GAAP and should not be viewed as an alternative to GAAP measures of performance, including revenue.

#### Adjusted EBITDA

We disclose Adjusted EBITDA because we believe Adjusted EBITDA is useful to investors and other interested parties as a measure of financial and operating performance and debt service capabilities. We believe Adjusted EBITDA provides an additional tool to investors and securities analysts to compare our performance across periods and among us and our peer companies without regard to interest expense, taxes and depreciation and amortization. In addition, Adjusted EBITDA is also used by our management for internal planning purposes, including for certain aspects of our consolidated operating budget. We believe Adjusted EBITDA is useful as a planning tool because it allows our management to compare performance across periods on a consistent basis in order to more easily view and evaluate operating and performance trends and as a means of forecasting operating and financial performance and comparing actual performance to forecasted expectations. For these reasons, we also believe it is also useful for communicating with shareholders, bondholders and lenders and other stakeholders. Because of the limitations described below, however, we encourage you to review, and evaluate the basis for, each of the adjustments made to arrive at Adjusted EBITDA. Adjusted EBITDA is a supplemental non-GAAP financial measure. Our definitions and calculations of these items may not necessarily be the same as those used by other companies. Adjusted EBITDA is not a measure of liquidity or profitability and should not be considered as an alternative to net income, operating income, net cash provided by operating activities or any other measure determined in accordance with U.S. GAAP. Moreover, Adjusted EBITDA has certain limitations and should not be considered in isolation. Some of these limitations are: (i) Adjusted EBITDA does not reflect cash expenditures or future requirements for capital expenditures or contractual liabilities or future working capital needs. (ii) Adjusted EBITDA does not reflect the significant interest expenses th

#### Cash Available for Distribution

We disclose CAFD because we believe cash available for distribution is useful to investors in evaluating our operating performance and because securities analysts and other stakeholders analyze CAFD as a measure of our financial and operating performance and our ability to pay dividends. In addition, cash available for distribution is used by our management team for internal planning purposes and for evaluating the attractiveness of investments and acquisitions. Because of the limitations described below, however, we encourage you to review, and evaluate the basis for, each of the adjustments made to calculate CAFD. CAFD is a supplemental non-GAAP financial measure. Our definitions and calculations of CAFD may not necessarily be the same as those used by other companies. CAFD is not a measure of liquidity or profitability, nor is it indicative of the funds needed by us to operate our business. It should not be considered as an alternative to net income (loss), operating income, net cash provided by operating activities or any other performance or liquidity measure determined in accordance with U.S. GAAP. CAFD has certain limitations and should not be considered in isolation. Some of these limitations are: (i) CAFD includes all of the adjustments and exclusions made to Adjusted EBITDA described above, including, but not limited to, not reflecting depreciation and amortization, and does not capture the level of capital expenditures required to maintain our assets and excludes certain other cash flow items that are not representative of our core business operations. These adjustments for items that we do not believe are representative of our core business involve the application of management judgment, and the presentation of CAFD should not be construed to infer that our future results will be unaffected by infrequent, non-operating, unusual or non-recurring items.





